Technical Data Sheet

1206 Package Chip LED with Inner Lens

Features

- Package in 8mm tape on 7" diameter reel.
- Compatible with automatic placement equipment.
- Compatible with infrared and vapor phase reflow solder process.
- Mono-color type.
- Pb-free.

Descriptions

- The 11-21 SMD Taping is much smaller than lead frame type components, thus enable smaller board size, higher packing density, reduced storage space and finally smaller equipment to be obtained.
- Besides, lightweight makes them ideal for miniature applications. etc.


Applications

- Automotive: backlighting in dashboard and switch.
- Telecommunication: indicator and backlighting in telephone and fax.
- Flat backlight for LCD, switch and symbol.
- General use.
- Indoor signboard use.

Device Selection Guide

	Chip			
Part No.	Material	Emitted Color	Lens Color	
11-21SYGC/S530-E1/TR8	AlGaInP	Super Yellow Green	Water Clear	

Rev.1.0 Page: 1 of 9 Prepared by: Kenny Wang

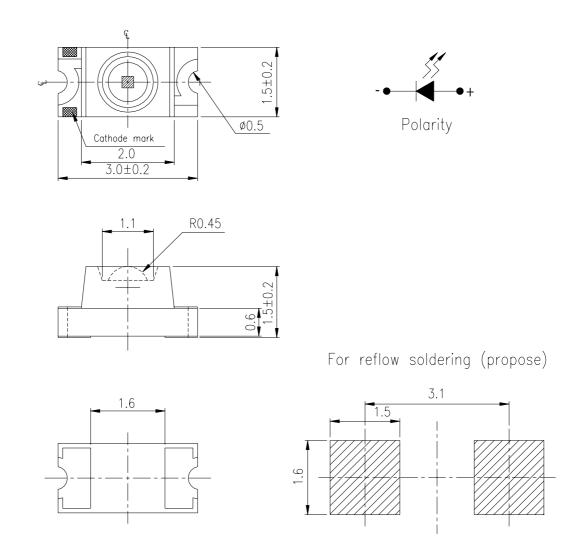


11-21SYGC/S530-E1/TR8



11-21SYGC/S530-E1/TR8

Package Outline Dimensions



Note: The tolerances unless mentioned is ± 0.1 mm, Unit = mm

EVERLIGHT ELECTRONICS CO.,LTD.

11-21SYGC/S530-E1/TR8

Absolute Maximum Ratings (Ta=25°C)

EVERLIGHT

Absolute Maximum Ratings (1a=23 C)					
Parameter	Symbol	Rating	Unit		
Reverse Voltage	VR	5	V		
Forward Current	IF	25	mA		
Operating Temperature	Topr	-40 ~ +85	°C		
Storage Temperature	Tstg	-40 ~ +90	°C		
Soldering Temperature	Tsol	260 (for 5 second)	°C		
Electrostatic Discharge	ESD	2000	V		
Power Dissipation	Pd	60	mW		
Peak Forward Current (Duty 1/10 @1KHz)	IFP	60	mA		

Electro-Optical Characteristics (Ta=25°C)

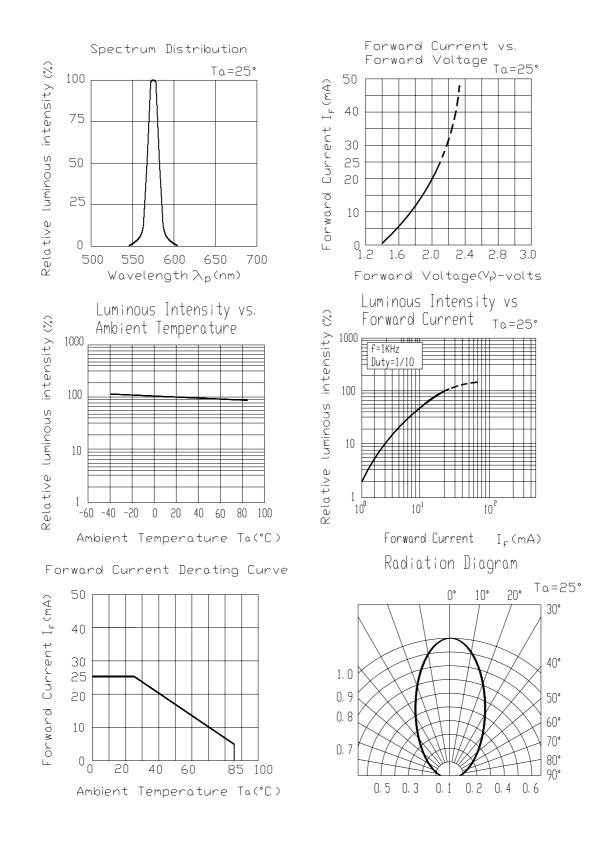
Parameter	Symbol	Min.	Тур.	Max.	Unit	Condition	
Luminous Intensity	Iv	19	29		mcd		
Peak Wavelength	λp		575		nm		
Dominant Wavelength	λd		573		nm		
Spectrum Radiation Bandwidth	$ riangle \lambda$		20		nm	IF=20mA	
Viewing Angle	2 0 1/2		60		deg		
Forward Voltage	VF		2.0	2.4	V		
Reverse Current	Ir			50	μA	V _R =5V	

EVERLIGHT ELECTRONICS CO.,LTD.

11-21SYGC/S530-E1/TR8

Typical Electro-Optical Characteristics Curves

EVERLIGHT



Everlight Electronics Co., Ltd. Device No. : DSE-111-G04 http://www.everlight.com Prepared date: 08-02-04 Rev.1.0 Page: 4 of 9 Prepared by: Kenny Wang

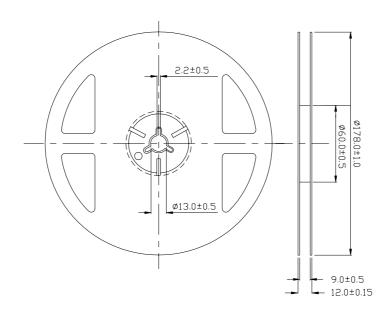
11-21SYGC/S530-E1/TR8

Label explanation

- **CAT: Luminous Intensity Rank**
- HUE: Dom. Wavelength Rank
- **REF: Forward Voltage Rank**



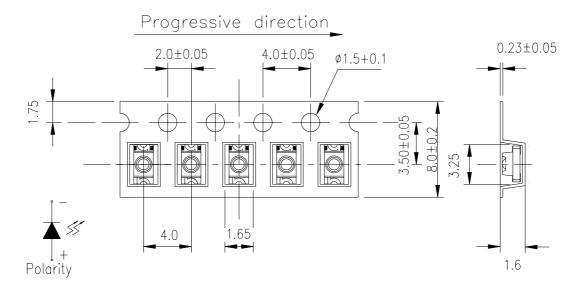
Reel Dimensions



Note: The tolerances unless mentioned is ± 0.1 mm, Unit = mm

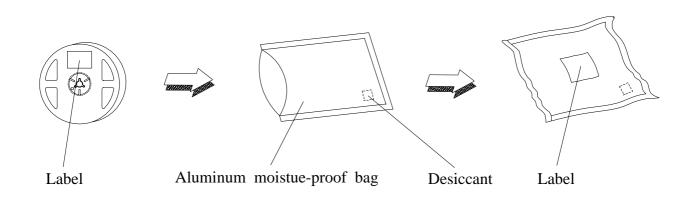
11-21SYGC/S530-E1/TR8

Carrier Tape Dimensions: Loaded quantity 2000 PCS per reel



Note: The tolerances unless mentioned is ± 0.1 mm, Unit = mm

Moisture Resistant Packaging



11-21SYGC/S530-E1/TR8

Reliability Test Items And Conditions

The reliability of products shall be satisfied with items listed below. Confidence level : 90%

LTPD: 10%

No.	Items	Test Condition	Test Hours/Cycles	Sample Size	Ac/Re
1	Reflow Soldering	Temp. : 260°C±5°C Min. 5sec.	6 Min.	22 PCS.	0/1
2	Temperature Cycle	H : +100°C 15min $\int 5 \text{ min}$ L : -40°C 15min	300 Cycles	22 PCS.	0/1
3	Thermal Shock	H: +100°C 5min $\int 10 \sec$ L: -10°C 5min	300 Cycles	22 PCS.	0/1
4	High Temperature Storage	Temp. : 100°C	1000 Hrs.	22 PCS.	0/1
5	Low Temperature Storage	Temp. : -40°℃	1000 Hrs.	22 PCS.	0/1
б	DC Operating Life	$I_F = 20 \text{ mA}$	1000 Hrs.	22 PCS.	0/1
7	High Temperature / High Humidity	85℃/ 85%RH	1000 Hrs.	22 PCS.	0/1

11-21SYGC/S530-E1/TR8

Precautions For Use

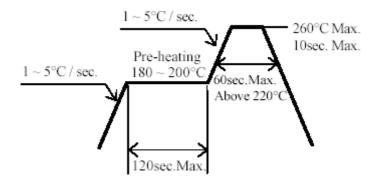
1. Over-current-proof

Customer must apply resistors for protection, otherwise slight voltage shift will cause big current change (Burn out will happen).

- 2. Storage
 - 2.1 Do not open moisture proof bag before the products are ready to use.
 - 2.2 Before opening the package, the LEDs should be kept at 30° C or less and 90% RH or less.
 - 2.3 The LEDs should be used within a year.
 - 2.4 After opening the package, the LEDs should be kept at 30° C or less and 70% RH or less.
 - 2.5 The LEDs should be used within 168 hours (7 days) after opening the package.
- 2.6 If the moisture absorbent material (silica gel) has faded away or the LEDs have exceeded
- the storage time, baking treatment should be performed using the following conditions.

Baking treatment : $60\pm5^{\circ}$ C for 24 hours.

- 3. Soldering Condition
- 3.1 Pb-free solder temperature profile



- 3.2 Reflow soldering should not be done more than two times.
- 3.3 When soldering, do not put stress on the LEDs during heating.
- 3.4 After soldering, do not warp the circuit board.

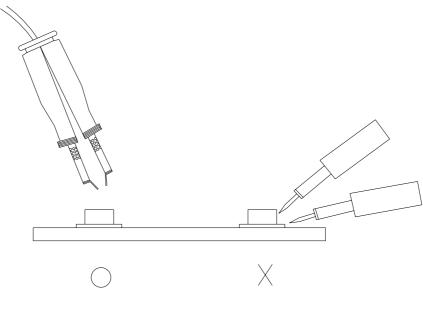
11-21SYGC/S530-E1/TR8

4.Soldering Iron

Each terminal is to go to the tip of soldering iron temperature less than 280° C for 3 seconds within once in less than the soldering iron capacity 25W. Leave two seconds and more intervals, and do soldering of each terminal. Be careful because the damage of the product is often started at the time of the hand solder.

5.Repairing

Repair should not be done after the LEDs have been soldered. When repairing is unavoidable, a double-head soldering iron should be used (as below figure). It should be confirmed beforehand whether the characteristics of the LEDs will or will not be damaged by repairing.



EVERLIGHT ELECTRONICS CO., LTD. Office: No 25, Lane 76, Sec 3, Chung Yang Rd, Tucheng, Taipei 236, Taiwan, R.O.C *Tel:* 886-2-2267-2000, 2267-9936 *Fax:* 886-2267-6244, 2267-6189, 2267-6306 *http://www.everlight.com*

Everlight Electronics Co., Ltd. Device No. : DSE-111-G04 http://www.everlight.com Prepared date: 08-02-04 Rev.1.0

Prepared by: Kenny Wang

Page: 9 of 9

Mouser Electronics

Authorized Distributor

Click to View Pricing, Inventory, Delivery & Lifecycle Information:

Everlight: 11-21SYGC/S530-E1/TR8