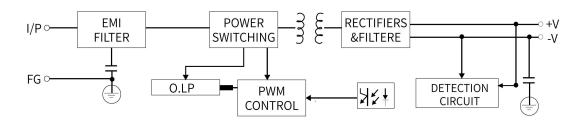


- ■Features:
- ●100-240V AC input
- ●Single Output
- ●90% high efficiency
- ●100% full load bur-in test ● Protection: OTP,OLP,OVP,SCP
- ●CE FCC Certified
- ●3 year warranty

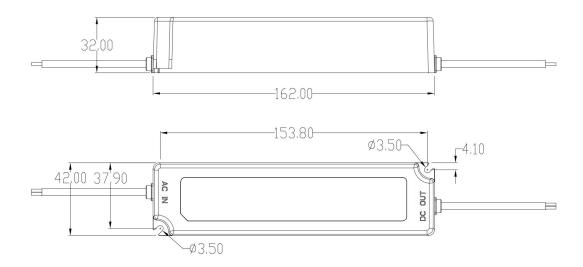
## **Specifications**

Product Code		LP-60-12	LP-60-24	
Output	DC Voltage	12V	24V	
	Rated Current	5A	2,5A	
	Current Range	0~5A	0~2,5A	
	Voltage tolerance	±5%	±5%	
	Rated Power	60W	60W	
	Ripple & Noise	<120mVp-p	<240mVp-p	
	Start up time	<1500ms, 30ms / 230VAC		
Input	Input voltage range	100-240 VAC		
	Frequency Range	50~60Hz		
	AC Current	1.02A / 115VAC;	1.02A / 115VAC; 5.01A / 230VAC	
	Efficiency	88%	90%	
	No load consumption	<0.5W		
Protection	Over Load	Above 110%-150% of rated power		
		Shut-down output voltage, auto recovery after fault condition is removed		
	Over Voltage	Above Max. Voltage (105% of rated voltage)		
		Shut-down output voltage, auto recovery after fault condition is removed		
	Over Temperature	Over 130°C detected on main IC control		
		Shut-down output voltage, auto recovery after fault condition is removed		
Ambiant	Working Temp. & humidity	"-20°C~+60°C, 20%~90%RH		
	Storage temp. & humidity	"-40°C~+85°C, 10%~95%RH		
Tesings	Withstand voltage	I/P-O/P: 3KVAC/1min; I/P-F/G: 1.5KVAC/1min; O/P-F/G: 0.5KVAC/1min;		
	Safety	GB4943 ;EN62608-1		
	EMC.	EN55032:2015/AC:2016		
	EMC	EN61000-3-3:2013 EN55024:2010+A1:2015		
Other	Lifespan	20000hrs		
	Demension(L*W*H)	165*42*32mm (L*W*H)		
	Packing	0.4kg/pcs, 50pcs/20kg/CTN		
Note	2, Dis-connect the AC inpu 3, Make sure the INPUT&O	ned data were measured at 230VAC input and 25°C. C input before checking any mal-phenomenons. PUT&OUPUT were in right situation before connected to power supply. Perence only. We suggest you take sampling before mass orders.		

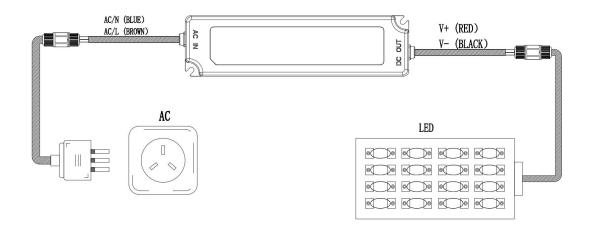
### ■Block Diagram



### ■Machanical Specification



# **■**Wiring Diagram



### **■**Temperature Derating Curve

