CL14.4VDC-1.2A

automatic charger for 12 V lead-acid batteries

cellevia POWER

FEATURES:

- standard charging mode: first charging with constant current (CC), then keeping constant voltage (CV)
- reliable and efficient
- compliance with standards
- fully protected

APPLICATIONS:

- DC power backup systems
- uninterruptable power systems
- emergency lighting systems
- mobile and transportation devices
- automotive



CL14.4VDC-1.2A is a plug shape 16-watt lead-acid batteries charger. It supports various types such as flooded, sealed, gel, and VRLA with a nominal voltage of 12 V. The charger supports normal speed in charging mode and next keeps the batteries in standby. It is based on high quality electronic components that allow continuous, long-lasting work in all environmental conditions.

Supports battery capacities 4-12 Ah for standard charging mode (0.1-0.3 C20)

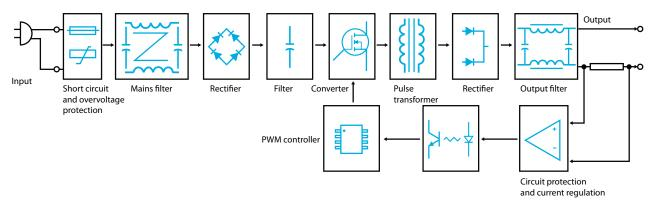
TECHNICAL CHARACTERISTICS

Group	Parameter	Value	Conditions
	Rated input voltage 230 VAC Input voltage range 100-240 VAC		
Input	Input voltage range	100-240 VAC	
	Mains frequency range	50-60 Hz	
	AC current (max.)	• •	At 240 VAC and full load
	Inrush current (max.)	50 A	At 240 VAC and full load
	Input leakage current (max.)	Max. 0.25 mA	At 264 VAC
	Charging method	CC/CV	
Output	Rated output voltage	14.4 V	With no load
	Minimum CV mode output voltage	14.1 V	With no load
	Maximum CV mode output voltage	14.7 V	With no load
	Rated output current	1.2 A	
	Lowest CC mode current	1 A	
	Highest CC mode current	1.35 A	
	Rated output power	16 W	
	DC voltage rise time (max.)	Up to 40 ms	At 100 VAC and full load
	Hold up time (max.)	5 ms	At 100 VAC and full load
	Turn on delay time (max.)	Up to 3 s	At 100 VAC and full load
Working temperature	Working temperature	0°C to +50°C	
	Working humidity 5% to 90% RH	Without condensation	
Environmental	Storage temperature	-10°C to +80°C	
	Cooling method	Free air circulation	
	Short circuit	Yes	
Environmental Working humidity 5% to 90% RH Storage temperature -10°C to $+80^{\circ}\text{C}$ Cooling method Free air circulation	Rectangular characteristi		
	Automatic recovery on fault remove	50-60 Hz 0.5 A At 240 VA 50 A At 240 VA Max. 0.25 mA At 2 CC/CV 14.4 V With 14.1 V With 14.7 V With 1.2 A 1 A 1.35 A 16 W Up to 40 ms At 100 VA 5 ms At 100 VA 5 ms At 100 VA 0°C to +50°C 5% to 90% RH Without -10°C to +80°C Free air circulation Yes Yes Yes Rectangula Yes 3 kVAC (input to output) 5 m 2 Grounding EN60950, EN60335 EN55022, class B ROHS, CE 70 × 44 × 30 mm D or Black ABS plastic Plu 96 g 2 pole EU plug Alligator type clip Black Red	
	Withstand isolation voltage	3 kVAC (input to output)	5 mA, 1 min
Safety and EMC Isolation class Safety compliance EMC compliance	Isolation class	2	Grounding is not required
	Safety compliance	EN60950, EN60335	
	EMC compliance	EN55022, class B	
	Marking	RoHS, CE	
	Dimension	70 × 44 × 30 mm	D * S * W
		Black ABS plastic	Plug type
	Weight	96 g	
Mechanical	Input connector	2 pole EU plug	
Mechanical	Output connector	Alligator type clip	Black – negative Red – positive
	Output cable	1.2 m	0.35 mm ²
	Country of manufacturing	China	

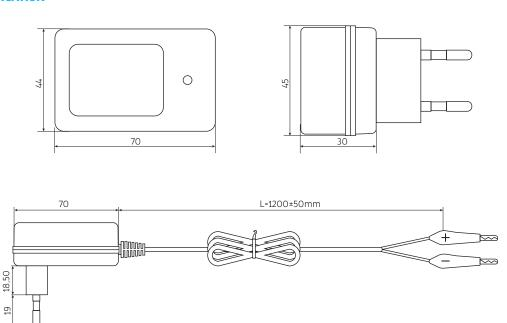
Notes:

Unless otherwise stated, all parameters are specified at 230 VAC input voltage, 50 Hz, ambient temperature 25°C and relative humidity 70% for rated load output. The values of parameters related to the output voltage regulation is measured from low to high line or for load changes from 0 to 100%, respectively. The power supply is considered as an independent unit, but the final equipment still need to reconfirm that the whole system complies with the EMC directives. If the PSU is installed in the final device as a subassembly, the tests should be repeated to verify that the system has been met compliance. Detailed technical data are available on request.

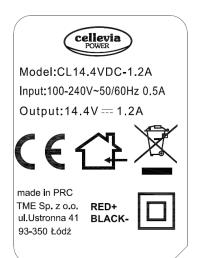
BLOCK DIAGRAM



MECHANICAL SPECIFICATION



PRODUCT LABEL



Legend to the label icons:

- $\hfill \square$ II safety class: no grounding is required, no dangerous voltage even in an emergency situation will appear on output
- $\widehat{\mbox{\em {\em {\it L}}}}$ power supply intended for indoor use only
- $\overline{\mathbb{X}}$ the product must not be disposed of in normal waste containers

LED STATUS INDICATORS

State	Conditions	LED red	LED green
No battery	No battery connected to charger	0	•
Charging	Output current from 850 to 1200 mA (±150 mA)	•	0
Battery charged	Output current below 850 mA (±150 mA)	0	•

MARKING SYSTEM

